### December 2019

### **Next Meeting**

Thursday, December 19, 2019

6:30 Social

7:00 Meeting Starts

**Party:** Bring a dessert to share and sewing supplies for a surprise activity.

#### Location:

Temple Beth Or 5315 Creedmoor Road Raleigh, NC 27612

### **Bring:**

Name tag

Membership pin

New Membership Forms and Dues

Return ALL Holiday Blocks Bring sewing supplies for the Social

> Show n Tell Comfort Quilts Block Party

A Quilting Friend!

### Table of Contents

Page 2 Hostess Holiday Blocks

Page 3-4 Workshops & Teachers

Page 5 Raffle Quilt/Fundraising Newsletter Ad Info

Page 6-7 Holiday Bazaar Block Party

Page 8 Drawing Winners
President's Challenge

Page 9 Comfort Quilts

Page 10 Sunshine & Shadows

Page 11-15 2*020 Quilt Show* 

Page 16 Membership Form

Page 17 Guild Leadership Quilt/Vendor Shows



**December** is an eventful month with a lot to remember, not only at home but for the Guild. Here is a checklist of a few things to help you!

**Party**: Bring a dessert to share. Nothing with or containing meat, please.

Social: Please bring your sewing supplies, needles, thread, scissors and quilting pins...We will be making a craft you can use for the holiday!

Holiday Blocks: Bring your holiday blocks if you haven't already.

**Quilt Show 2020**: It's time to start *online* registration for your quilts. See pages 11-15 and the website at <a href="https://www.capitalquilters.org/">https://www.capitalquilters.org/</a> for more information.

**Classes:** Sign-ups begin! See pages 3 and 4.

And coming in **January**:

**Silent Auction:** Start collecting those quilting and craft items you no longer need but think someone else might want or need for the Silent Auction in January. A bid sheet will be included in the January newsletter

**Comfort Quilt Workshop Jan 18:** See page 9 for more information.



# inclement weather policy

Please remember the Capital Quilters Guild meetings follow

Wake County Schools' closings:

If schools close early or all day we will not meet.

If afterschool activities are cancelled we will not meet.

### Membership

Guild directories are here!. If you paid for a printed copy of the directory, please pick it up at the registration table.

If you find you are no longer on the Guild Facebook group and should be, please see Membership.

JOIN US ON

www.facebook.com/groups/capitalquilters

Debby Femia and Nancy Honeycutt, Membership co-chairs


### Seasons Greetings! From Your Hostesses

**Congratulations to Aletta Davis**, winner of the drawing for a Handmade Nametag! We will have it ready for you at the December meeting.

Thanks to everyone that brought in chocolate for the candy basket. It was a big hit at the November meeting!

Katie and Cathy, Your Hostesses





### **Holiday Blocks**

We had quite a few completed block kits returned at the November meeting and sold many of the remaining block kits. All blocks must be turned in at the December meeting so that we can hold our drawings for the winners. Make sure you have filled out the two name tags and attached one to the block and the second will be used for the drawing. If you are not

able to attend, please send your block in with a friend so you can be included in the drawings. If you did not complete your block, return your kit so it can be passed on to the winner (you will not be eligible for the drawing).

Good luck to everyone who participated in Holiday blocks. Hopefully there will be some lovely quilts completed from your blocks in time for our June quilt show.

Thank you for supporting our guild and having a little fun along the way! Ina Stringfellow & Cathy Erickson cqgholidayblocks@gmail.com





Page 2 - The Thimbleful

# **WORKSHOPS & TEACHERS**

Hello to all and I hope you all had a very nice Thanksgiving with your families!

It is time to start thinking about our upcoming workshops for 2020! Registration has now started for all Spring Workshops! Remember it is first come, first served, so if there is a class you want to take, do not hesitate!

Our February classes are going to be fun! The Friday class is a design and free motion quilting class and the Saturday class is free motion quilting.

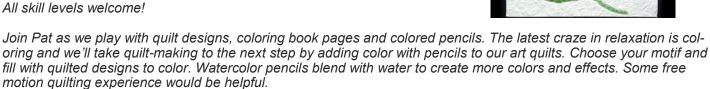
\*\*\* Do not worry if you are a beginner! Pat said she will have time to work with you! So ALL skill levels of quilting experience are welcome!!!

### **Pat Delaney**

www.crabtreelane.com

# Friday, February 21, 2020- "Coloring Book Quilting" \$31 kit fee

Coloring Book Quilting: Playing with stitching, designing, and coloring! SEWING & DESIGN WORKSHOP



You will get a complete kit including design, fill motifs, colored pencils, sealing medium, batting, and fabrics for the top, backing and practice. This class will give you lots of ideas for quilting designs and a whole new look for your guilts.

# Saturday, February 22, 2020- "Fills, Feathers & Fancies" No extra class fee All skill levels welcome!

Fills, Feathers, and Fancies: Expanding your quilting vocabulary SEWING WORKSHOP

Tired of the same old stippling? Perk up your machine quilting with a new vocabulary of designs for filling spaces and backgrounds. Heirloom quilting is done with little or no marking. You will end up with a portfolio of stitches to get your creativity flowing.

## <u>Thursday, February 20, 2020 Guild meeting Lecture- "Under the Bedclothes"</u> Slide lecture with show & tell

\*\*\*Pat welcomes both beginners and advanced quilters to both of these classes. Friday's class is design and free motion quilting, while Saturday's class is all free motion. \*\*\*

\*\*\*February's workshops will be held at the studio room at **Cary Quilting** 935 N. Harrison Ave. Cary, NC 27513.

Sign up for all 2020 workshops has begun...so if you see something else you are interested in, go ahead and register now!

### **SAVE THE DATES!**

Cynthia England April 16-18, 2020 Quilters Gallery May 21-23, 2020

Learn something new! Try something different! Happy Sewing!

Connie



Name				
Phone				
Address				
Email				
CQG Member f	ee: \$50. Non-Member f	<u>ee: \$60</u>		
Teacher:	Class:	Date:	Amt: Cash/Ck#/Chg	
Pat Delaney**	Coloring Book Quilting.	Feb. 21,	1, 2020	
Pat Delaney**	Fills, Feathers & Fancies	Feb. 22,	2, 2020	
Cynthia England	Blue Heron or For the Bir	ds. April 1	17, 2020	
Cynthia England.	Smoky Mtns or Life's a Be	ach. April 1	18, 2020	
Quilters Gallery.	Kaleidoscope.	May 22,	, 2020	
Quilters Gallery.	15 Degrees.	May 23, 2	2020	
** workshop at Car	y Quilting Studio space 93	5 N. Harrison	n Ave Cary, NC 27513	
			Total:	
			narge card/cash available at mont	
Make your check p	payable to : <u><b>Capital Quilt</b></u>	ers Guild		
Mail your check	and registration form	to:		
Connie Ups	shaw			
2135 Cowp				
Raleigh,N	C 27608-1323			
<b>Location</b> : Most a	re held at <b>Highland Uni</b>	ted Method	dist Church	
	eigh, NC 27607. (Note: Ex			
	<u>m-3:30pm Be sure to p</u>			
Refund Policy: I days notice, you we receieve a credit for	Full refund will be made if ill only receive a refund if or a future class.	requested 30 space can be	o days prior to the workshop. Wit e filled from the waiting list. If not	<u>hout 30</u> , you will

Inquiries: Connie Upshaw, Workshop Registration at information@capitalquilters.org

<u>Capital Quilters Guild-Spring Workshop Registration 2020.</u>
\*\*\*Sign-up begins December 1st, 2019

Page 4 -The Thimbleful



## Raffle Quilt

Thank you all so much for making our third *Holiday Bazaar* a success! Preliminary sales are about \$1300. So many beautiful and cleaver gifts for us to see and purchase for the holidays. There will be a bazaar portion at our March Quilt Show, so while you are thinking about what quilt you have to enter, please consider what could be sold at the bazaar. I am making luggage tags, just like the ones we had for our 2016 Quilting with the Stars symposium, but not from star fabric! Maybe with Kaffe fabric, do you think?

Our next opportunity to sell raffle tickets to the community will be at *The Quilting and Fiber Art Marketplace*, Dennis A. Wicker Civic Center in Sanford NC. The hours are Friday January 11 from 9 AM - 5 PM; Saturday January 12 from 9 AM to 4 PM. Hope you can join us. We have sold approximately 3000 tickets and have lots more to promote. In the coming months, I will have information about our next raffle quilt. Maybe it can be done for our March Quilt Show?

**Please come see me at the December meeting** for stocking stuffer tickets, tickets to sell to friends and family, or just to say "Hi"! I will be with Nora Bailey to help answer any of your quilt show questions.

Happy Holiday, quilting friends!

Sue Ann Jatko, Fundraising Chair information@capitalquilters.org





# Providing longarm quilting services to Wake Forest, Raleigh & Beyond

www.ffquilt.com · call 919-906-1428 · e-mail jason@ffquilt.com

### **Newsletter Ads:**

### Email your ad to Vera Beers, Communica-

tions, at

information@capitalquilters.org and mail a check

payable to Capital Quilters Guild.

Capital Quilters Guild

PO Box 20331

Raleigh, NC 27619

Ads are due on Guild Meeting Night for the next month's i**s**sue.

\$5—Classified

\$5—Business Card

\$10—Quarter Page

\$20—Half Page



### A huge thank you to all who donated items to our wildly successful Holiday Bazaar 2019!

The variety and quality of the items were absolutely superb. It was fun to see all the creativity that our members possess.

Our total was about \$1,350 after charge fees. Congratulations to our donators and our buyers for the success of this show. A huge thank you to Marilyn, Linda, Lynn and Christine, our tiara ladies, for organizing and logging in our items.

Cherie Brugler

### Ladybug's Cottage, Inc.

Fabrics, Notions & More

Come shop for Quality Cotton Fabrics,

Threads, Buttons, Zippers & more at our new location:

213 North Main Street, Wendell, NC 27591



(919) 365-3636 **WW.LADYBUGSCOTTAGE.NET** 





Monday 10-5

Tuesday 10-7

Wednesday 10-5

Thursday 10-5

Friday 10-5

Saturday 10-5

Fabric, patterns, quilting services, Sunday 1-5 classes, notions, and more!

www.caryquilting.com 919.238.9739 Northwoods Market 935 N. Harrison Ave. Cary, NC 27513

### **Block Party**

The Corn and Beans blocks were "veggie" successful this month. Rosemary Rollmann and Ginny Nugent won the blocks.

November's block: *Bricks and Mortar*, so mix up your mortar and get those trowels ready!

Coming in December: *Pine Trees*. Gather your greens for it now. See next page for a preview.

Anne Allen Beth Van Vooren Joni Amerson



### **December 2019 Block Party**

### **Pine Tree Quilt Block**

The Pine Tree block uses four different green scraps for the tree limbs, white fabric for the background, and a brown or dark green scrap for the tree trunk.

This block will finish at 10"x10" square.

<u>Cutting</u>: From the white 2.5" strip, cut two 2.5" x 4.5" pieces, two 2.5" x 3.5" pieces, two 2.5" x 1.5" pieces, and eight 2.5" squares.

You will need four green pieces in the following sizes: 2.5" x 10.5", 2.5" x 7.5", 2.5" x 5.5", 2.5" x 3.5".

From your brown/darkest green, cut a 2.5" square piece.

### Sewing:

Sew a 2.5" square white piece on the diagonal to each narrow end of your green pieces. Iron and trim the extra away.

Assemble each row according to this diagram, and then sew the rows together for your tree:

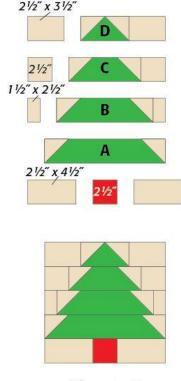


Diagram II

Diagram taken from quiltingcompany.com. Questions? Email Joni Amerson at jwamerson@earthlink.net.

### **November Show and Tell**

Show and Tell drawing winners\*
First Time Show and Tell drawing winner \*\*
Don't see your name on the list? Be sure you sign your name on the Show &
Tell form!

Jan Chvatal Susan Owenby\*
Sue Dressler Cheryl Porter
Sue Etheridge\*\* Sandra Wilson
Susan Hatch Kelly Wyatt
Brenda Keely



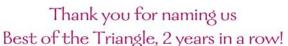
**Nametag Drawing Winners:** 

Aletta Davis &Cece Cink

**Attendance Drawing Winner:** 

Donna Turnage





4,000 bolts of quilting cotton 6,000 items in inventory Dedicated Classroom / Meeting Ctr. Longarm Quilting Services Friendly, helpful staff

Less than 3 miles from I-40 Northwoods Market Center 935 N. Harrison Ave. Cary, NC 27513







Monday - Saturday 10 - 5 Sunday 1 - 5 Tuesday 10 - 7 919-238-9739 caryquilting.com

### **President's Challenge!**

The challenge is to take 1 or 2 pieces of fabric pictured, which is cut in 2.5 and 4.5 strips WOF. You must use a full strip of fabric in the quilt. It can be cut into any shape or form that you want just so you use the whole strip. There is no changing of the color. The

quilt must be at least 36 in sq. or bigger. It must be finished including the binding. You have until the June meeting to finish. Happy Quilting!

Alma Mellish, President Capital Quilters Guild



Page 8 - The Thimbleful

Spotlight on Comfort Quilt Donations					
Charity	Goal	Received this Month	Received this Year	Drawing Winners	
Quilts on Wheels	300	23	143	Coil Dynaman and Cindu Dynam	
Walker Bags		0	0	Gail Draney and Cindy Prow	
Quilts for Kids	300	26	186		
Newborn Hats		10	10	Candy Joehrendt and Sue Ann Jatko	
Flannel Rec. Blankets		0	0		
QFK Pillow Cases		0	18		
SAFEchild	300	39	223	Chris Bowyer, Sandy Harris, Candy Joehrendt and Gisele Meador	
	900	88	552		
Hurricane Relief Quilts		0	0		

**Thanks again for all the wonderful quilts donated each month!** It is so wonderful knowing that so many lives are being touched each month thanks to your generosity.

Our next Comfort Quilt Workshop is scheduled for Saturday, January18th. We will once again meet at Highland United Methodist Church on the corner of Lake Boone Trail and Ridge Road. Join us from 9:00 AM-3:00 PM or whenever you are free to come! Kits will be available for you to put together, so bring your sewing machine and join the fun!

**We have another opportunity** to demonstrate our love for quilting at the *North Carolina History Museum* on Thursday, January 16th (yes, the day of our guild meeting). Volunteers are needed from 11:00-2:00 PM. We will be given a break for lunch. All you need to bring is your needle, thimble, and scissors. We will be demonstrating hand quilting on one of the museum's quilts which will be on a frame.

We will also have opportunities to talk with people who stop by, and to let people try their hand at making a few stitches! If you are interested, please let me know by the December meeting so I can let the museum know how many to expect. Thank you so much!

Please let me know if you are interested in helping with any of these events!

Lois McCoy information@capitalquilters.org



### **SUNSHINE AND SHADOWS**

As the Sunshine and Shadows Chairperson, I will send out cards as needed to Guild members on behalf of the entire Guild. These cards are to express congratulations, get well wishes or condolences. Contact me at:

Carol Swanson at information@capitalquilters.org



7076 Ramsey St./HWY 401 Fayetteville, NC 28311 (910) 630-3912 Mon – Sat 9 am—5 pm https://www.lovingstitches.net

End of Year SALE!
December 26th-31st
We Must Reduce Our Inventory before 2020.
BIG Savings Throughout Our Store!

Closed December 25th & January 1st 2020! We'll close at 1 pm on December 24th & 31st.

Gift Certificates Available!

BERNINA Longarm SALE!
All models on sale all month, including floor models!

Receive bundle savings of up to \$6,500 including free accessories & the red gift box!

Offer good till Dec 31st.



accuquilt

Over 23 Years In Business! made to create BERNINA

Special Thanks to
The Broken Needle
Bernina World of
Sewing
Marie Grasso
And various Guild
members
for donating door
prizes!

# Quilt Show 2020

Friday, March 20 and Saturday, March 21: 9:00 am - 5:00 pm Kerr Scott Building, North Carolina State Fairgrounds

# Volunteer Sign-Ups

Volunteer Sign-Ups have begun and will continue at every Guild Meeting until the show in March. Attached to this article is the list of volunteer descriptions. Please review the descriptions so that you know what will be required of you. If you volunteer you will receive one free ticket to enter the show.

# Quilt Registration Opens Dec 2 Show Quilt Registration

Show quilt registrations open December  $2^{nd}$ . This is an online registration and we are looking for 100% online registrations. To accommodate those who may not have internet access or wish help with registering we will have a laptop at the December and January Guild Meetings for you to register online at the meeting. The registration form is listed below (page 16) for your information and can also be found on the website. Review it before you go online to register your quilt so that you have all of the information you need ready to go.

# Guild Challenge - Hearts in Flight

Guild Challenge quilt registration also opens December  $2^{nd}$ . This is paper registration only and submission instructions are on the registration form. The form is posted below (page 15) for your convenience and you can also view and download the form from the website.

# Silent Auction - SPCA Wake County

Create a small quilt of any animal theme to be auctioned off during the Quilt Show. All proceeds will be given to the charity that was selected by the Guild Membership. Guild and non-guild members may submit as many quilts as they like for the silent auction.

### **2020 Quilt Show Volunteer Descriptions**

All volunteer slots are 2 hour shifts unless otherwise specified in the description.

Shifts are 9:00 to 11:00; 11:00 am to 1:00 pm; 1:00 to 3:00 and 3:00 to 5:00.

All volunteers are requested to arrive 15 minutes prior to their shift.

All volunteers will receive a maximum of one free ticket to the show.

Entry tickets can be used before or after their volunteer slot.

Below are listed most of the volunteer descriptions for the tasks needed for the quilt show. Please read through them and see which ones might match your interest in preparation for sign up night at the February and March Guild Meetings.

## Quilt Review Day – Saturday, March 14 – 10:00 am – 2:00 pm

### Kirk of Kildaire Pres Church, 200 High Meadow Dr, Cary

A total of 12 volunteers are needed for this.

Each quilt must be reviewed and compared to the quilt submission form (includes measuring quilts, verifying the quilt is in the correct category, check for pet hairs, odors, etc.)

### Quilt Judging Day - Wednesday, March 18 - 8:30 am to 5:00 pm

A total of 15 volunteers are needed for this.

<u>Scribe</u> (4 volunteers) -- A scribe writes down the judge's comments on the judging form. This is a sit-down job that requires legible handwriting. Scribes are paired and alternate writing to give each other a writing break, but must be able to pay attention to the judge for each quilt to help the writing scribe

<u>Fanner</u> (4 volunteers) -- Fanners will assist at the judging table by flipping the stack of quilts for the judge to see, lifting each quilt by the corners for the judge, straightening the quilt as needed while it is on the table, and handing quilts to the runner when the judge is finished. Should be tall, strong, and able to be on their feet for most of the day.

<u>Runners</u> (2 volunteers) -- Runners- Accept quilts from the fanners and carries them to hold table or release table. Must be able to carry quilts. Mix of stand and sit.

<u>Stackers</u> (2 volunteers) - Prepares the judging table by stacking quilts in numerical order and by category. Must be able to carry quilts. Mix of stand and sit.

<u>Recording Secretary</u> (2 volunteers) - Sit down job. Records the numbers of ribbon winning quilts. Accepts judging forms after each category is judged and files them in a file box.

### Quilt Set Up and Hanging – Wednesday, March 18; 12:00 – 5:00

A total of 4 volunteer slots are required for this.

Setting up and hanging quilts on the poles

### Quilt Set Up and Hanging – Thursday, March 19; 9:00 – 12:00

A total of 8 volunteer slots are required for this.

Setting up and hanging quilts on the poles

### 2020 Quilt Show Volunteer Descriptions page 2

### Quilt Take Down – Saturday, March 21; 4:45 – 7:00

A total of 18 volunteer slots are required for this.

Taking down quilts at the end of the show; checking them out at pick-up time.

### **Ticket Sales, Friday and Saturday**

A total of 16 volunteer slots are required for this.

Will be taking money, making change, and be the first smiling face the public will see when coming to the show. Will also exchange Volunteer vouchers for tickets to the show. Sit down job, 2 people working together.

### **Ticket Takers; Friday and Saturday**

A total of 24 volunteer slots are required for this.

Will be greeting people at the door, taking tickets, handing out show brochures, and answering questions about the show and the layout of the show, including where the restrooms are, all with a smile. Mostly standing, with chairs available, 3 people working together.

### Vendor Set Up and Support, Thursday, March 19; 8:00 to 12:00

A total of 2 volunteer slots are required for this.

Assist booth vendors. Coordinate with Lanakila/Ann with signing in vendors, taking vendors to their booth space and answering any vendor questions.

### Silent Auction; Friday and Saturday

A total of 8 volunteer slots are required for this.

Silent Auction - one person to man the area during the show hours on Friday and Saturday.

### **Guild Quilt Raffle Sales; Friday and Saturday**

A total of 16 volunteer slots are required for this.

Sitting at a table in the entry way to sell raffle tickets for our quilt raffle.

### Sit and Sew; Friday and Saturday

A total of 20 volunteers are required for this.

Sit and Sew - we will need three people in the booth during show hours all three days to help the participants sew their blocks.

### **Boutique**; Friday and Saturday

A total of 16 volunteers are required for this.

Manning the booth to assist customers in purchasing boutique items. There are 2 people required for each shift.

### 2020 CHALLENGE QUILT - "HEARTS IN FLIGHT"

All entry forms will be accepted beginning 12/2/19 until 2/20/20. Quilts may be turned in beginning 1/16/20 at the guild meetings or at a committee member's house no later than 3/1/20. Completed forms with pictures\* may be emailed to <a href="mailto:ChallengeQuilts2020@yahoo.com">ChallengeQuilts2020@yahoo.com</a> or mailed to Ina Stringfellow, 205 E. Jules Verne Way, Cary, NC 27511. Do not mail quilts.

Name			
Email Address			
Adress			
Entry Name			2
Entry Made by			
Size in inches	Width	Length	
Inspiration for quilt			
<u> </u>			
Description_			

### Rules:

- Theme is Hearts in Flight quilts must fit the theme.
- Only one entry per guild member.
- · Make a copy of your completed form. This will be required for pick up at the end of the show.
- Quilts must be 24" square or smaller, or if the quilt is not square then the perimeter must be less than 97".
  - Example: a quilt measuring 20" x 25" is okay (90" perimeter)
  - Example: a quilt measuring 20" x 30" is too big (100" perimeter)

<sup>\*</sup>Attach a photograph. Digital computer printout is acceptable. Photos are not returnable and are used for record keeping purposes only. The quilt must be recognizable by color and pattern in the photo.

### 2020 Capital Quilters Guild Quilt Show March 20-21, 2020

Entry forms will be accepted starting 12/2/19. All entry forms must be received by 1/16/20 at 12 a.m. Quilts may be turned in starting 2/20/20. All quilts must be received by 3/9/20. We prefer that you submit your entry online at <a href="http://capitalquilters.org/quilt-show-2020/">http://capitalquilters.org/quilt-show-2020/</a>. Entries may be brought to the meeting or delivered to a committee member. Do not mail quilts. Please read all Quilt Entry Instructions for rules. Completed forms with pictures may be emailed to <a href="maileo.cgg2020registration@nc.rr.com">cgg2020registration@nc.rr.com</a> or mailed to Ginny Esch, 204 Melksham Road, Wake Forest, NC 27587.

A SEPARATE ENTRY FORM MUST BE COMPLETED FOR EACH ITEM ENTERED.

		which will be REQUIRED for pick of the control of t	
Name:	107.0		, 20 41.44.154.1
		Phone:	
Address:			
Entry Name:			
Pattern Name and Desi	gner:		
Entry made by:		Entry quilted by:	
Size in inches:	width	length	perimeter
Check one predominan	t quilting method:		
Hand quilted			
Stationary mach	ine quilted		
Longarm machir	ne quilted		
This quilt was made fro	m a kit:Yes	No	
This quilt is to be judge	d:Yes N	o Non-judged quilts will be dis	splayed as space permits.
Description:			
	MTG! In the case of the case o	14 00 Br. 16	returnable and are used for record
keeping purposes only.	The quilt must be reco	ognizable by color and pattern in	the photo.
Section B: Entry Catego	ory Number and Name	:	
Please review the categ	gory list and select care	efully. The committee reserves the	ne right to reassign a quilt to a differe
			nny Esch 204 Melksham Road, Wake

December 2019

Forest, NC 27587 or email to <a href="mailto:CQG2020registration@nc.rr.com">CQG2020registration@nc.rr.com</a>.



# Capital Quilters Guild Membership Form

July 1, 2019- June 30, 2020

Help us  $\underline{\text{confirm}}$  that our records are accurate by completing  $\underline{\text{all}}$  the information below:

Name:			
Address:			
City:	State:	Zip code:	
Phone:	Email:		
Are you a new member? Yes	No		
The Member Directory is publishe Please check this box if you do <u><b>No</b></u>	•		ı <u>l<b>y</b></u> social media.
Are you a member of CQG's Face	book page? Yes No	_	
If you are a member of a bee, wh	at is the name of your bee?		
If you would like to join a bee, te Weekday/Weekend North/Soutl			
Membership Fees:			
Please note that <u>all</u> members are	required to pay dues.		
Regular Membership			\$40.00
Quilters aged 70 or older (prior to	o, or on June 1, 2019)		\$25.00
Junior Membership (18 years and	younger; full scholarships ar	e currently available)	\$ <del>25.00</del> 0.00
Printed CQG Membership Directory	(to be picked up at the Novemb	oer meeting)	\$5.00
Optional donation (tax deductible)			\$
Please bring this f	orm with payment to	the next meeting or	mail to:
	Capital Quilters	Guild	
	PO Box 203	31	
	Raleigh NC 2761	.9-0031	
Date Check #	Cash Credit Card	(last 4 digits)	Total:

## 2019-2020 Guild Leadership

### **Board Members**

President: Alma Mellish
Vice President: Marie Grasso
Secretary: Karen Wahle
Treasurer: Betsy Proctor-Roose

**Charity & Community Outreach**: Lois McCoy

**Communications**: Vera Beers **Fundraising**: Sue Ann Jatko

**Membership:** Debby Femia & Nancy Honeycutt **Teachers & Workshops**: Connie Upshaw

Member at Large1: Diana Jones Member at Large 2: Brenda Keely

### **Committee Members**

Bee Keeper: Maria Kleinman

**Block Party**: Anne Allen, Beth Van Vooren & Joni Amerson

**Holiday Blocks**: Cathy Erickson & Ina Stringfellow

Hostesses: Katie Greenwood & Cathy Kirk

Library: Karen Wahle

**Quilts for Kids**: Kate Pearson **Quilts on Wheels**: Sue Hatch

**SAFEchild**: Carolyn Ruby & Barbara Biggs **Secret Sew-ciety**: Lanakila Alexander

**Social**: Sue Dressler

Sunshine & Shadows: Carol Swanson

**Quilt Show**: Nora Bailey

To contact us, email: information@capitalquilters.org





### **Quilt/Vendor Shows**

- January 10-11 The Quilting and Fiber Art Marketplace Dennis A. Wicker Civic Center, 1801 Nash Street, Sanford
- January 24-25 The Quilting and Needle Art Extravaganza Statesville Civic Center, 300 South Center Street, Statesville
- March 6-7 Charlotte Quilters' Guild: Carolina Lily Quilt Show Union County Ag Center, 6402 Montvale Ct, Charlotte
- March 20-21 Capital Quilters Guild 2020 Quilt Show Kerr Scot Building, NC State Fairgrounds, Raleigh
- Now- March 8 QuiltSpeak: Uncovering Women's Voices Through Quilts

  NC Museum of History, 5 East Edenton Street, Raleigh
- October 9-10 A Celebration of Color Quilt Show Congregational United

  Church of Christ Greensboro, 400 W Radiance Dr, Greensboro